Sealed Pushbutton

Single and Double Pole

KF Series



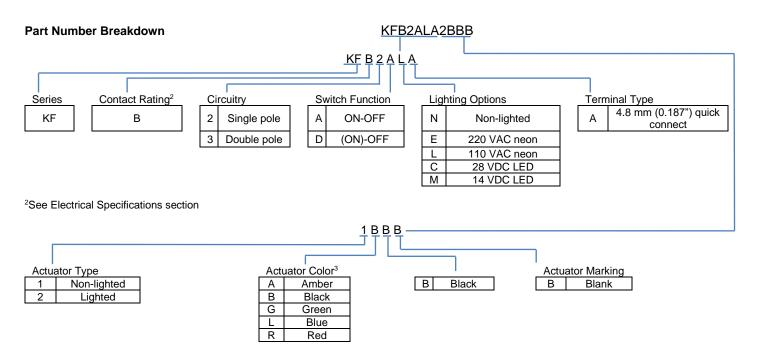
Features

- Snap-in mounting
- 100,000 cycles mechanical life
- Cadmium contacts for high load requirements
- IP65
- Switches up to 20 A
- Lighted and non-lighted versions available

Standard Parts¹

North America	North America and Europe	Europe
KFB2ALA2GBB	KFB2ANA1BBB	KFB2AEA2GBB
KFB2ALA2RBB	KFB2DNA1BBB	KFB2AEA2RBB
KFB3ALA2GBB	KFB3ANA1BBB	KFB3AEA2GBB
KFB3ALA2RBB		KFB3AEA2RBB

¹The part number configuration matrix below provides details to the part numbers above. For configurable part numbers that are not listed above, not listed in your region, or for custom part numbers, contact the factory or your distributor.



³Black actuator is only available for non-lighted; others only for lighted.



https://switches-sensors.zf.com

Electrical Specifications		
Dielectric Strength		1500 VAC for 1 minute
Insulation Resistance		100 MΩ min at 500 VDC
Initial Contact Resistance		0.050 Ω max
Electrical Ratings		
Lighting Option	<u>UL1054</u>	<u>VDC³</u>
Ň	10 A 125 VAC 1/2 HP / 6 A 250 VAC 1/2 HP	20 A 14 VDC / 10 A 28 VDC
E, L	10 A 125 VAC 1/2 HP / 6 A 250 VAC 1/2 HP	N/A
С	N/A	10 A 28 VDC
Μ	N/A	20 A 14 VDC
Electrical Life at Rated Load	<u>UL</u>	
Minimum Operations	6,000	

³DC ratings not agency approved UL File No: E23301

Material and Environmental Specifications

4

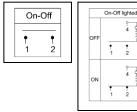
12

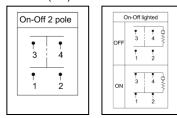
4 9

2

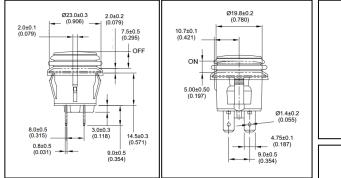
Polycarbonate 94V-2
Nylon 66 94V-2
Steel
Silver Alloy
Silver-Plated Copper Alloy
Silver-Plated Copper Alloy
Silicone
-25 °C to +85 °C (-13 °F to +185 °F)
IP65

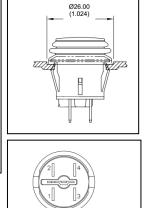
Circuitry and Switch Functions - (ON)-OFF has same connections as ON-OFF; spring return on switch

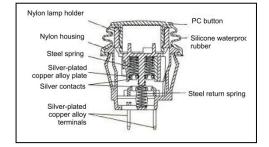


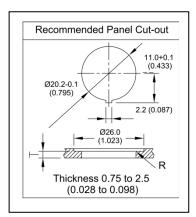


Dimensions mm (inches)











https://switches-sensors.zf.com