Sealed Rocker Switch

Single and Double Pole

KG Series



Features

- Snap-in mounting
- RoHS compliant
- 100,000 cycles mechanical life

- IP56
- Switches up to 20 A

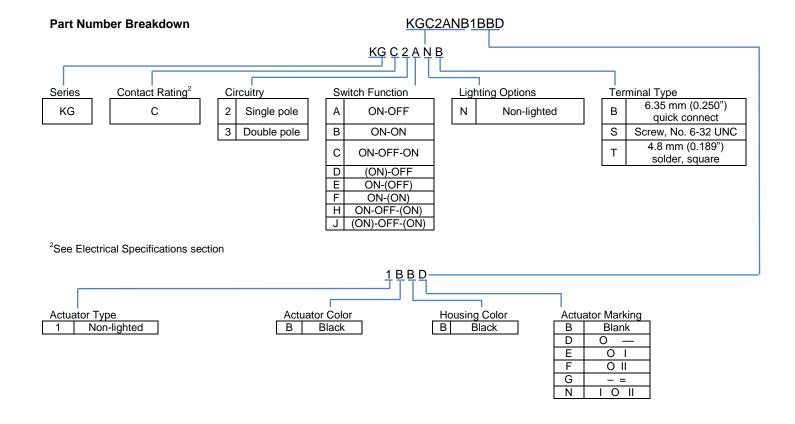
Standard Parts¹

North America and Europe

KGC2ANB1BBD KGC2BNB1BBB KGC2

KGC2CNB1BBN KGC3ANB1BBD

For configurable part numbers that are not listed above, not listed in your region, or for custom part numbers, contact the factory or your distributor.





¹The part number configuration matrix below provides details to the part numbers above.

Electrical Specifications

Dielectric Strength 1500 VAC for 1 minute Insulation Resistance 100 MΩ min at 500 VDC

Initial Contact Resistance 0.050 Ω max

Electrical Ratings:

UL1054: VDC³: 20 A 125 VAC / 10 A 250 VAC 20 A 14 VDC

Electrical Life at Rated Load UL:
Minimum Operations 6,000

³DC ratings not agency approved

UL File No: E23301

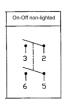
Material and Environmental Specifications

Actuator	Nylon 66 with 33% Glass Fiber
Housing	Nylon 66
Spring	Steel
Contacts	Silver Alloy
Movable Arm	Silver
Terminals	Silver-Plated Copper Alloy
Rubber Boot	Silicone
Operating Temperature Range	-25 °C to +85 °C (-13 °F to +185 °F)
Ingress Protection	IP56

Circuitry and Switch Functions

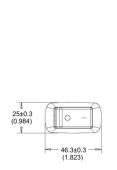


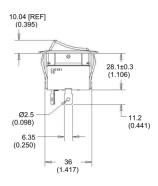


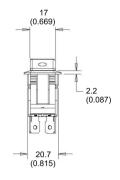


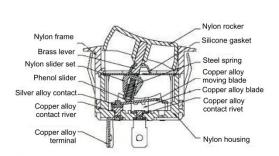


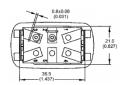
Dimensions mm (inches)











Recommended Panel Cut-Out Dimensions				
Panel thickness		Dimension Y	Dimension X	
	0.75 to 1.25 (0.030 to 0.049)	36.6+0.2 (1.441+0.004)		
	1.25 to 2.00 (0.049 to 0.079)	36.8+0.2 (1.449+0.004)	21.2+0.1 (0.835+0.004)	
	2.00 to 3.00 (0.079 to 0.118)	37 0+0 2 (1 457+0 004)		

