# **Rocker Switch**

# **Single and Double Pole**

LR Series



#### **Features**

- Lighted and non-lighted versions
- Minimum 50,000 operations mechanical life

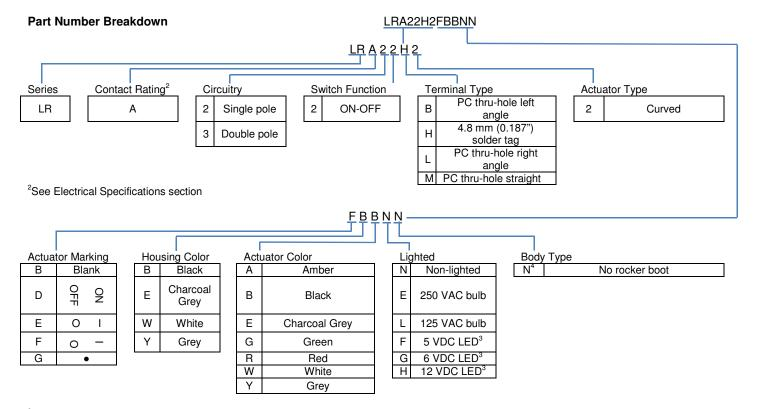
RoHS Compliant

#### Standard Parts<sup>1</sup>

North America and Europe		Eur	ope	
LRA22H2BBBNN	LRA22H2FBBNN	LRA32H2DBBNN	LRA22H2BBGEN	LRA32H2BBGLN
LRA22H2BBGLN	LRA22H2FBRLN	LRA32H2FBBNN	LRA22H2BBREN	LRA32H2BBREN
LRA22H2BBRLN	LRA32H2BBBNN	LRA32H2FBGLN	LRA22H2EBBNN	LRA32H2FBGEN
LRA22H2DBBNN	LRA32H2BBRLN	LRA32H2FBRLN	LRA22H2FBREN	LRA32H2FBREN
			LRA32H2BBGEN	

<sup>&</sup>lt;sup>1</sup>The part number configuration matrix below provides details to the part numbers above.

For configurable part numbers that are not listed above or for custom part numbers, contact the factory or your distributor.



<sup>&</sup>lt;sup>3</sup>Switches have no agency DC ratings



<sup>&</sup>lt;sup>4</sup>A splash-proof boot can be ordered separately as part number 00150644

**Electrical Specifications** 

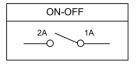
Inrush Rating			24 A
Dielectric Strength			1000 VAC for 1 minute
Insulation Resistance			100 MΩ min at 500 VDC
Initial Contact Resistance			0.020 Ω max
Electrical Ratings			
<u>VDE</u>	<u>UL Gen Pur</u>	pose <u>UL HP</u>	<u>UL61058</u>
10 (4) A 250 V~	T125/55 10 A 125 VAC / 8	A 250 VAC 1/4 HP 125 VAC / 250 \	/AC 1/4 12 (4) A 125 VAC / 250 VAC
Electrical Life at Rated Load	<u>VDE</u>	<u>UL</u>	
Minimum Operations	10,000	6,000	

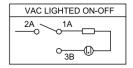
UL File No: E23301

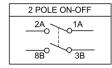
**Material and Environmental Specifications** 

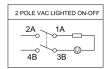
material and Environmental openinoations	
Actuator (non-lighted)	Nylon 66 94V-2
Actuator (lighted)	Polycarbonate
Base	Nylon 66 94V-2
Spring	Steel Wire
Contacts	Silver Alloy
Movable Arm	Copper Alloy
Terminals	Tin-Plated Copper Alloy
Operating Temperature Range	-20 °C to +65 °C (-4 °F to +149 °F)

### **Circuitry and Switch Functions**

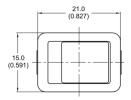






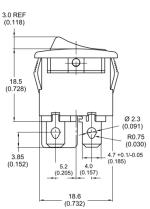


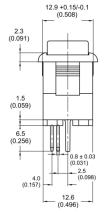
### **Dimensions mm (inches)**



NOTE: Non-lighted 1 pole switch depicted below with solder tag terminals.

Two pole switches and lighted 1 pole switch have additional terminals on right-hand side as viewed below. Contact factory for details including other terminal options.





(0.732) NOTE: TOLERANCES  $\pm$  0.3 (0.012) UNLESS OTHERWISE SPECIFIED

Nylon button with attractive matte finish = (non-lighted versions)	Cris	p detent activation
Self-locking tolerance compensation ribs for tight fit		
Durable silver alloy contacts for long life at heavy loads		Rugged press-fit terminals ~ 4.7 mm (0.185") wide x 0.8 mm (0.031") thick solder tag or to mate with PC terminals

Recommended Panel Cut-Out Dimensions					
Panel thickness	X Dimension	Y Dimension			
0.75 to 1.25 (0.030 to 0.049)	19.2 +0.1/-0 (0.756)	12.9 +0.15/-0 (0.508)			
1.25 to 2.00 (0.049 to 0.079)	19.4 +0.1/-0 (0.764)	12.9 +0.15/-0 (0.508)			
2.00 to 3.00 (0.079 to 0.118)	19.8 +0.1/-0 (0.780)	12.9 +0.15/-0 (0.508)			

